

Using z/OS to Access a Public Cloud - Beyond the Hand-Waving

Stephen Goetze
Kirk Wolf
Dovetailed Technologies, LLC



Thursday, March 5, 2015: 8:30AM – 9:30 AM Session 16785









Trademarks

- Co:Z® is a registered trademark of Dovetailed Technologies, LLC
- AWS®, Amazon Elastic Compute Cloud®, and Amazon S3® are registered trademarks of Amazon Web Services, Inc
- z/OS®, DB2®, zEnterprise® and zBX® are registered trademarks of IBM Corporation
- Java® are registered trademarks of Oracle and/or its affiliates
- Hadoop® and HDFS™ are either registered trademarks or trademarks of the Apache Software Foundation
- Hortonworks® is a registered trademark of Hortonworks Inc.
- Linux® is a registered trademark of Linus Torvalds





Dovetailed Technologies

We provide z/OS customers world wide with innovative solutions that enhance and transform traditional mainframe workloads:

- Co:Z Co-Processing Toolkit for z/OS
 - z/OS Enabled SFTP, z/OS Hybrid Batch, z/OS Unix Batch integration
 - uses IBM Ported Tools for z/OS OpenSSH
- JZOS
 acquired by IBM in and now part of the z/OS Java SDK





Agenda

- Introduce z/OS Hybrid Batch Processing
- Hello World Example
- Security Considerations
- z/OS Hybrid Batch and public cloud services
 - Example: generate and publish PDF documents using input from z/OS data sets.
 - Run and managed as a z/OS hybrid batch job
 - 1 million PDFs (60 GB) generated and published on a public cloud Hadoop cluster in an hour for < \$25
 - All example code, JCL, and tools available free
- Summary
- References





Acknowledgement

Mike Cox of IBM's Advanced Technical Support first conceived and prototyped this example using z/OS and Co:Z to drive a zBX (power) Hadoop cluster.





Hybrid Computing Models

Well Known:

- Linux or Windows as user-facing edge, web and application servers (zBX, zLinux, or on a non-z platform)
 - z/OS provides back-end databases and transaction processing
- zBX as special purpose appliances or optimizers
 - DB2 Analytics Accelerator
 - DataPower

Another Model: z/OS Hybrid Batch

zBX/zLinux/Linux/Unix/Windows integrated with z/OS batch





z/OS Hybrid Batch Processing

- The ability to execute a program or script on a virtual server from a z/OS batch job step
- The target program may already exist and should require little or no modification
- The target program's input and output are redirected from/to z/OS spool files or datasets
- The target program may easily access other z/OS resources: DDs, data sets, POSIX files and programs
- 5. The target program's exit code is adopted as the z/OS job step condition code

Network Security provided by OpenSSH.

Data security governed by SAF (RACF/ACF2/TSS)

Requires new enablement software...





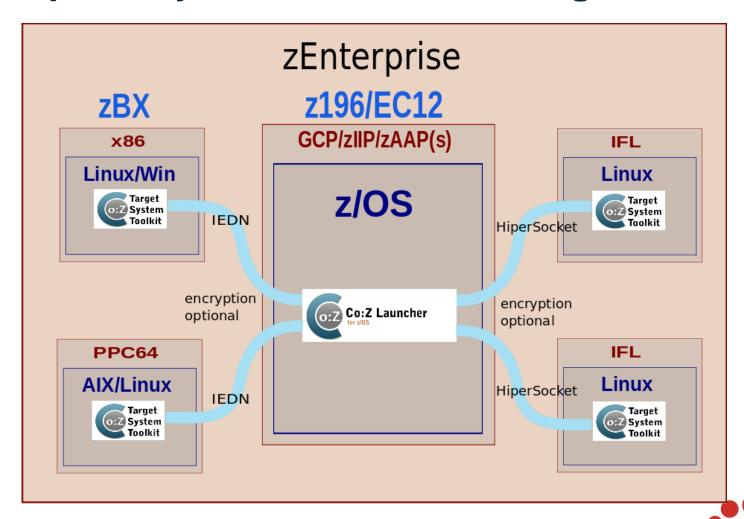
Co:Z Co-Processing Toolkit

- Implements z/OS Hybrid Batch model
- Co:Z Launcher starts a program on a target server and automatically redirects the standard streams back to jobstep DDs
- The target program can use Co:Z DatasetPipes commands to reach back into the active jobstep and access z/OS resources:
 - fromdsn/todsn read/write a z/OS DD or data set
 - fromfile/tofile read/write a z/OS Unix file
 - cozclient run z/OS Unix command
- Free (commercial support licenses are available)
- Visit http://dovetail.com for details



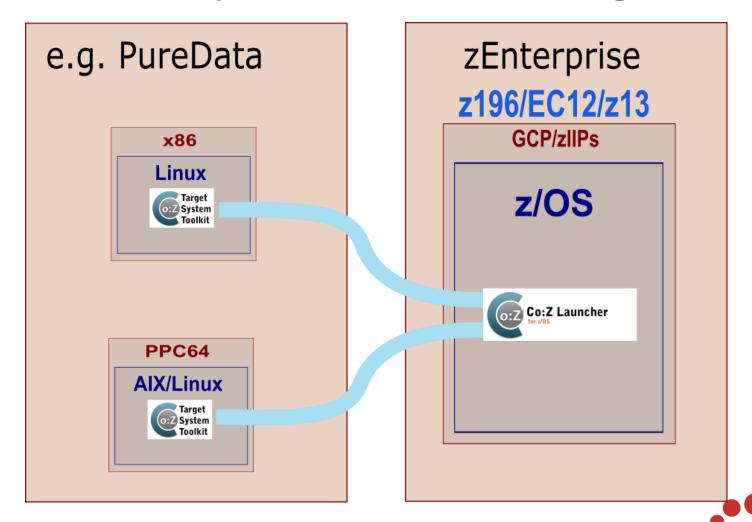


zEnterprise Hybrid Batch Processing



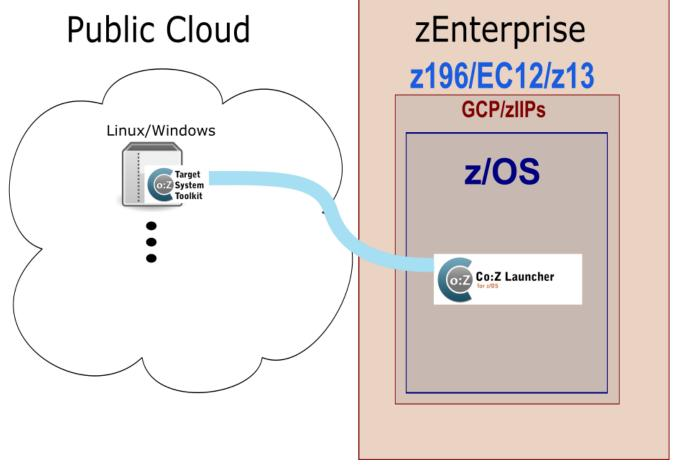


Private Cloud Hybrid Batch Processing





Public Cloud Hybrid Batch Processing



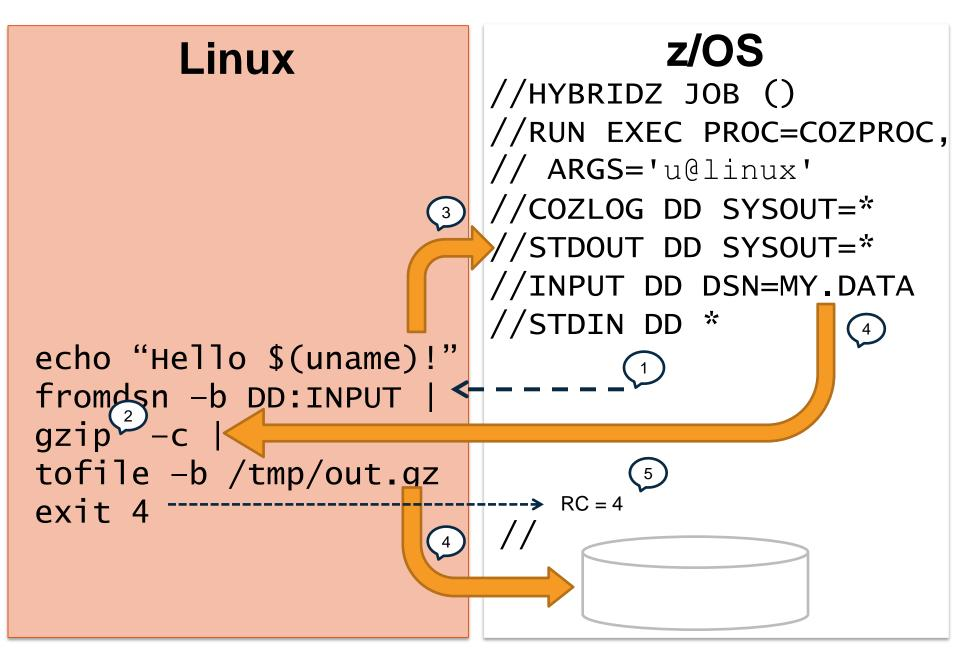




Hybrid Batch – Hello World

- Simple example illustrating the principles of Hybrid Batch Processing
- Launch a process on a remote Linux server
 - Write a message to stdout
 - In a pipeline:
 - Read the contents of a dataset from a jobstep DD
 - Compress the contents using the Linux gzip command
 - Write the compressed data to the z/OS Unix file system
 - Exit with a return code that sets the jobstep CC







Hello World: Hybrid Batch

- A script is executed on a virtual server from a z/OS batch job step
- 2. The script uses a program that already exists -- gzip
- 3. Script output is redirected to z/OS spool
- 4. z/OS resources are easily accessed using **fromdsn**, **tofile**, etc...
- 5. The script exit code is adopted as the z/OS job step CC





Hello World – DD:STDOUT

Hello	Linux!	





Hello World – DD:COZLOG

```
CoZLauncher[N]: version: 3.0.0 2014-11-12
```

cozagent[N]: version: 1.1.2 2013-03-19

fromdsn(DD:STDIN)[N]: 5 records/400 bytes read...

fromdsn(DD:INPUT)[N]: 78 records/6240 bytes read...

tofile(/tmp/out.gz)[N]: ... 1419 bytes written

todsn(DD:STDOUT)[N]: ... 13 bytes written

todsn(DD:STDERR)[N]: ... 0 bytes written

CoZLauncher[E]: u@linux target ... ended with RC=4





Hello World – DD:JESMSGLG

```
JOB01515 ---- FRIDAY, 7 SEPT 2014
JOB01515
          IRR010I
                  USERID GOETZE
                                   IS ASSIG
JOB01515
         ICH70001I GOETZE LAST ACCESS AT...
JOB01515
          $HASP373 HYBRIDZ STARTED - INIT...
JOB01515
JOB01515 -STEPNAME PROCSTEP
                                RC
                                     EXCP...
JOB01515
         -RUN
                    COZLNCH
                                04
                                     1345...
JOB01515
          -HYBRIDZ
                    ENDED.
                            NAME-
JOB01515
          $HASP395 HYBRIDZ
                            ENDED
```





Co:Z Hybrid Batch Network Security

- OpenSSH is used to establish secure, authenticated network connections.
 - IBM Ported Tools OpenSSH client on z/OS
 - OpenSSH sshd server on target system
- By default, data transfer is tunneled (encrypted) over the ssh connection
 - Optionally, data can be transferred over raw sockets (option: ssh-tunnel=false)
 - This offers very high performance without encryption costs
 - Ideal for a secure network, such as zEnterprise HiperSockets or IEDN





z/OS Hybrid Batch and a Public Cloud

- Why use a public cloud?
 - Infrastructure, platforms, and services on demand (see other sessions for lots of hand-waving on this)
- z/OS is generally not suited as a cloud services provider.
 - Operating system, language, software requirements
 - Services like Hadoop are designed to horizontally scale across commodity hardware platforms
- z/OS Hybrid Batch offers a solution
 - z/OS centric operational control
 - Data and process connectivity
 - Security





Using Co:Z Toolkit with Cloud Services

- The Co:Z Launcher and Dataset Pipes utilities facilitate:
 - Redirect input data from z/OS to the cloud
 - Data sets, POSIX files
 - Other sources, DB2, etc
 - Executing compute intensive jobs on cloud servers
 - Source maintained on z/OS
 - Control launch/termination of Hadoop clusters
 - Monitor progress in the job log
 - Redirect results to z/OS
 - Job spool
 - Data sets, POSIX files
 - Other destinations, DB2, etc





Generate, Publish Documents from z/OS data

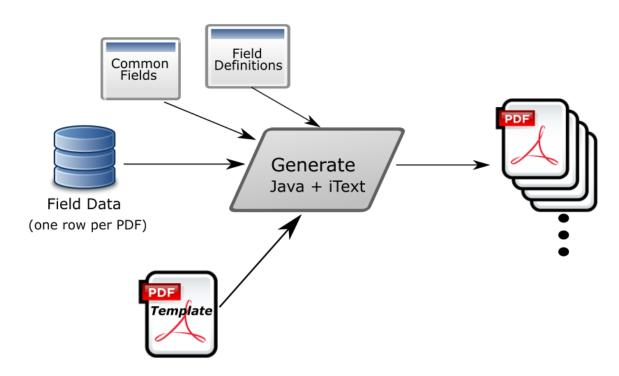
- Example: generate and publish a million PDF documents using input from z/OS data sets
- Java driven PDF generation can be time consuming and expensive on the zSeries architecture
- z/OS hybrid batch can be used to:
 - Target Java execution to a Hadoop cloud cluster
 - Enable z/OS operations to retain control of scheduling
 - Publish the resulting PDFs in cloud storage
- For example code and JCL see:
 - http://dovetail.com/products/casestudyitext.html





PDF Generation (a.k.a "stamping")

(a single process implementation)

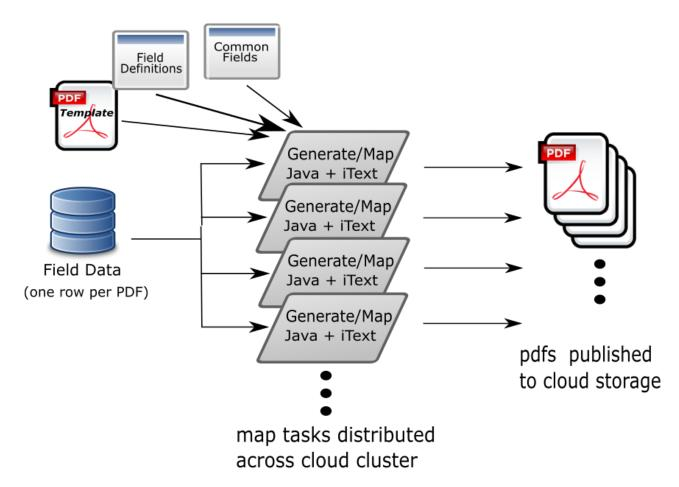


See http://dovetail.com/products/casestudyitext.html





PDF Generation using Hadoop cloud service







PDF Generation Example Overview

- Write a Java MapReduce application to generate PDFs.
 - See our example code to get started. You can use the free Hortonworks Hadoop sandbox for testing.
- Configure Amazon Web Services
- Create and Launch an Amazon Elastic MapReduce (EMR)
 Cluster
- Run Co:Z Launcher, executing the Java MapReduce on EMR
- Terminate the Amazon EMR Cluster
- View generated PDFs using Amazon S3 URLs





Configure Amazon Web Services

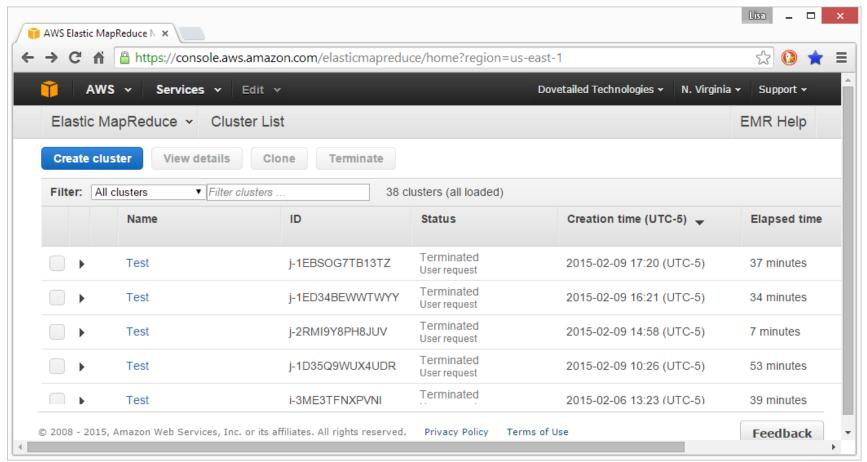
- Create an AWS Account at http://aws.amazon.com
- Create an Amazon S3 bucket
- Create an EC2 access key pair
- Create an Identity and Access Management (IAM) User
- Configure static website hosting
- Enable access to the published PDFs

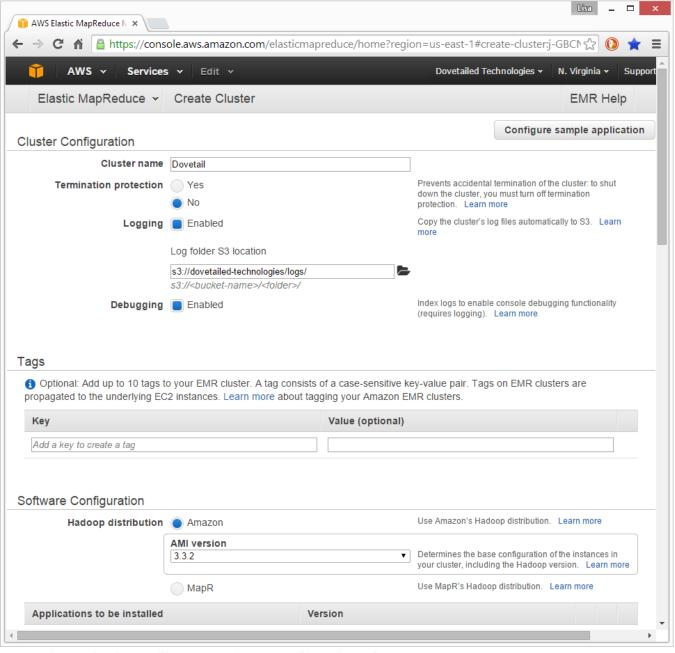
Note: The README in our downloadable example walks through these steps for proof of concept purposes; however, refer to aws.amazon.com for complete AWS documentation and recommendations for configuration and security.





Create and Launch an Amazon EMR Cluster

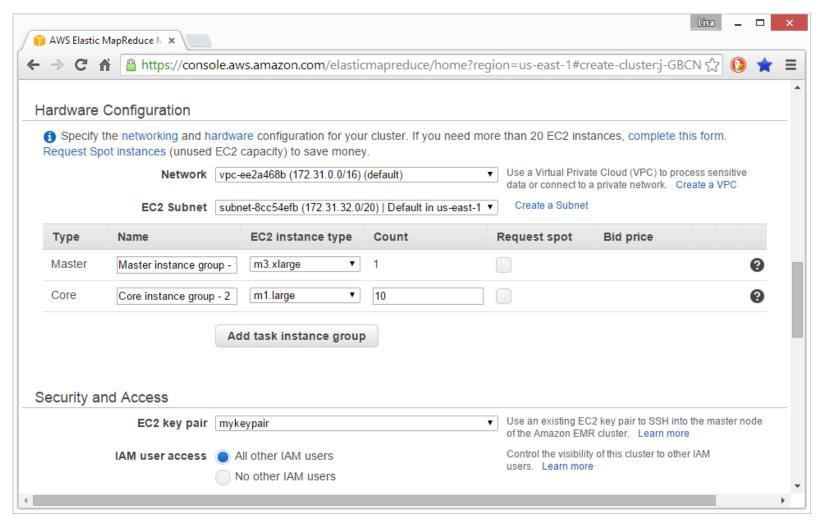


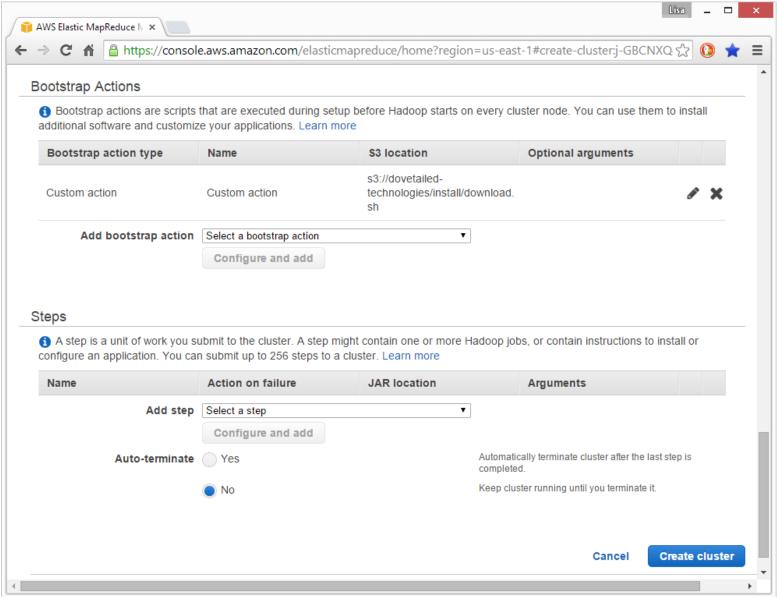








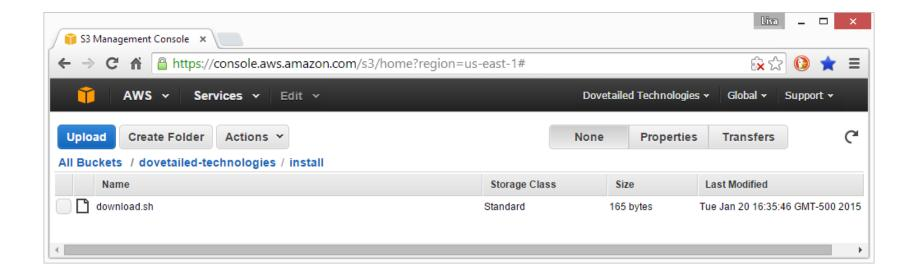








Bootstrap Action

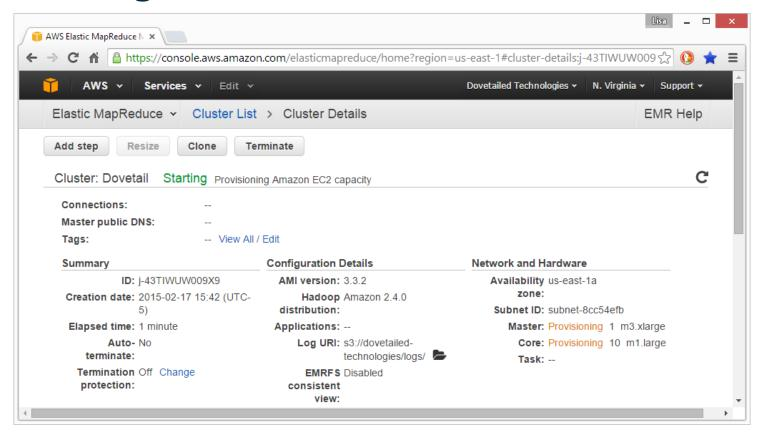


#!/bin/bash
wget http://www.dovetail.com/downloads/coz/coz-toolkit-1.1.2-1.x86_64.rpm
sudo rpm -i coz-toolkit-1.1.2-1.x86_64.rpm
mkdir -p /home/hadoop/tmp





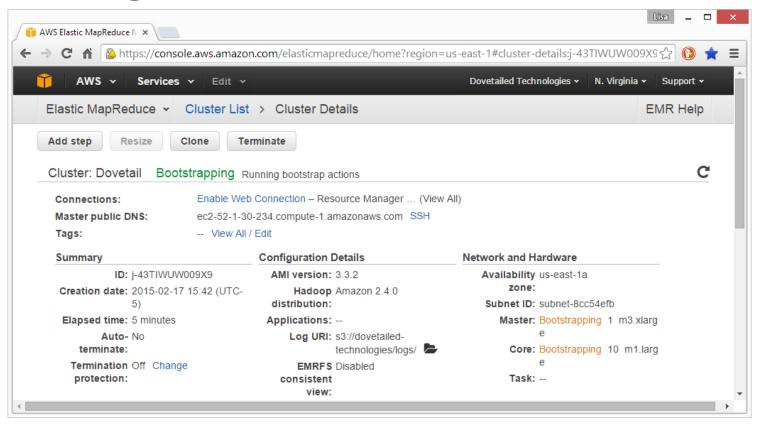
Starting the Cluster







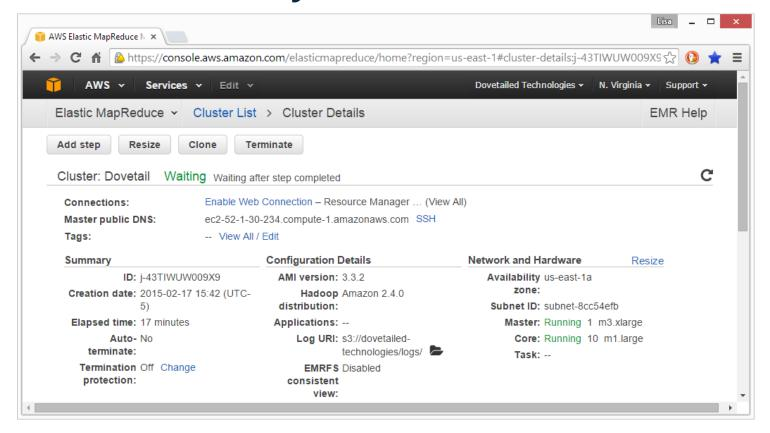
Starting the Cluster ...







Cluster is Ready



- Transfer your mykeypair.pem to your z/OS .ssh directory
- Click on the SSH link and follow instructions to connect to the Master public host name from z/OS





z/OS Hybrid Batch JCL

- Defines inputs from z/OS data sets
 - Customer field data (one row per output PDF)
 - Common fields and field descriptions
 - a template PDF with form fields
- Submits the MapReduce job to the cluster
 - Transfers Java jar and submits the job to the hadoop master node
 - Streams input data to the cluster for processing
 - Streams output PDFs to Amazon S3, scalable cloud storage
- Transfers to z/OS the list of Amazon S3 URLs for each generated PDF





Co:Z Launcher: Define z/OS Data Set Inputs

```
//CZUSERR JOB (), 'COZ', MSGCLASS=H, NOTIFY=&SYSUID, CLASS=A
     SET PRFX=CZUSER.COZ.HADOOP.ITEXT
//DELOLD EXEC PGM=IEFBR14
//URLOUT
           DD DSN=&PRFX..URLOUT,
//
              DISP= (MOD, DELETE, DELETE)
//STEP01 EXEC PROC=COZPROC, ARGS='-LI'
//FLDDATA DD DISP=SHR, DSN=&PRFX..FLDDATA
//COMDATA
           DD DISP=SHR, DSN=&PRFX..CONFIG (COMDATA)
//COMMAP
           DD DISP=SHR, DSN=&PRFX..CONFIG (COMMAP)
//FLDMAP
           DD DISP=SHR, DSN=&PRFX..CONFIG (FLDMAP)
//TEMPLATE DD DISP=SHR, DSN=&PRFX..TEMPLATE
//URLOUT
           DD DSN=&PRFX..URLOUT,
//
           DISP=(NEW, CATLG),
           SPACE=(CYL, (200,100), RLSE),
           DCB=(RECFM=VB, LRECL=1028, BLKSIZE=6144)
```



(Sample input field data)

//FLDDATA DD DISP=SHR, DSN=&PRFX..FLDDATA

10010|Shana V. Crane|(642) 468-1794|non.arcu@ignore.com|915-2786 Cursus Ave|Green Bay|... 10011|Orla A. Peck|(138) 218-6798|convallis.est.vitae@ignore.com|P.O. Box 392, 2726 Ma... 10012|Isadora N. Tyson|(603) 373-1585|pede.malesuada.vel@ignore.com|989-4958 Tempor Ave... 10013|Lesley X. Castro|(892) 940-5463|eqestas@ignore.com|Ap #420-7231 Magna. Rd.|Huntin... 10014|Lisandra L. Russo|(625) 271-5861|sed.dolor.Fusce@ignore.com|Ap #802-4828 Eu Street... 10015 | Kibo Z. Sykes | (751) 248-2339 | Nunc.mauris.sapien@ignore.com | 394-3122 Etiam Ave | Hart... 10016 | Erin A. Shannon | (773) 202-0622 | ac.turpis.eqestas@ignore.com | Ap #941-8398 Mauris. R... 10017|Ian V. Mcclure| (561) 633-9148|vel.convallis@ignore.com| P.O. Box 686, 5766 Cras Ave... 10018 | Omar F. Grant | (171) 220-6026 | nec.diam@ignore.com | 207-8265 Cursus. St. | Coatesville | ... 10019|Calvin S. Walters|(417) 929-6722|vel.turpis@ignore.com|Ap #353-7720 Sed Rd.|Evansv... 10020|Hedley S. Guy|(623) 456-8704|magna@ignore.com|8223 Aenean St.|Garland|C6G 5W9|NB|A... 10021|Tamekah K. Mccray|(310) 180-5164|nascetur@ignore.com|9983 Libero. Rd.|Culver City|... 10022|Jessica H. Walter|(673) 189-5945|vulputate@ignore.com|Ap #119-768 In St.|Ocean Cit... 10023|Maile P. Holland|(735) 320-8493|dignissim@ignore.com|P.O. Box 732, 7222 Pede Road|... 10024 | Alfreda Y. Snider | (398) 791-0593 | libero.et.tristique@ignore.com | 6816 Nam Avenue | Mo...





Co:Z Launcher JCL: Setup

```
//COZCFG DD *
target-user=hadoop
target-host=ec2-52-1-30-234.compute-1.amazonaws.com
# Note: StrictHostKeyChecking=no could be added to ssh-options
ssh-options=-oldentityFile=/home/czuser/.ssh/mykeypair.pem
//STDIN DD *
#
 Define the output directory as a bucket URL
#
awsid=CKIBICAXYBHETULAZKEL
awskey=54TzLHOqqOpZ9XNOTnM8IZwW8PUQaewp5D2qaJfc
bucket=s3://${awsid}:${awskey}@dovetailed-technologies
outdir=${bucket}/output
```



Co:Z Launcher JCL: transfer Java jar

```
# Transfer application jar from z/OS to hadoop master node
source=/home/czuser/coz-itext-hadoop
fromfile -b ${source}/ItextPdfGenerator.jar > ItextPdfGenerator.jar
```



Co:Z Launcher JCL: Submit Job to EMR

```
# ${outdir} is a bucket in Amazon S3
# /user/hadoop is HDFS in the hadoop cluster
  /home/hadoop/tmp is a local file system temp directory
#
hadoop jar ItextPdfGenerator.jar
${outdir}
/user/hadoop
/home/hadoop/tmp
<(fromdsn DD:COMDATA)</pre>
<(fromdsn DD:COMMAP)
<(fromdsn DD:FLDDATA)</pre>
<(fromdsn DD:FLDMAP)</pre>
<(fromdsn -b DD:TEMPLATE)</pre>
2500000 # max split size
test $? -ne 0 && exit 8
```



Co:Z Launcher: Transfer URLs to z/OS

```
#
# Copy the URL list from S3 to a dataset,
 one file per mapper task
#
       ../output/urls-m-xxxxx
hadoop fs -cat ${outdir}/urls* | todsn DD:URLOUT
```



Bash shell: process substitution

- Make a command (or pipeline) appear as a file name argument:
 - <(cmd) is substituted with name of readable pipe file: /dev/fd/nn</p>
 - >(cmd) is substitued with name of writable pipe file: /dev/fd/nn
- for this example:

```
diff <(ls dir1) <(ls dir2)</pre>
```

the bash shell actually does something like:

```
mkfifo /dev/fd/63 /dev/fd/64 # temp named pipe files
ls dir1 > /dev/fd/63 & # forks a child process
ls dir2 > /dev/fd/64 & # forks another child process
diff /dev/fd/63 /dev/fd/64
rm /dev/fd/63 /dev/fd/64
```

 Very handy for enabling "data in flight" in hybrid batch processing...





Co:Z Launcher: DD:COZLOG

```
CoZLauncher[N]: version: 3.0.0 2014-11-12
cozagent[N]: version: 1.1.2 2013-03-19
fromdsn(DD:STDIN)[N]: 20 records/1600 bytes read...
fromfile(/home/czuser/coz-itext-hadoop/ItextPdfGenerator.jar)[N]: 7095063 bytes read...
fromdsn(DD:COMMAP)[N]: 1 records/26 bytes read...
fromdsn(DD:COMDATA)[N]: 1 records/40 bytes read...
fromdsn(DD:FLDMAP)[N]: 1 records/99 bytes read...
fromdsn (DD:TEMPLATE) [N]: 11 records/62716 bytes read...
fromdsn(DD:FLDDATA)[N]: 1000000 records/122727376 bytes read...
cozagent [22:33] Waiting for completion...
cozagent [22:53] Waiting for completion...
todsn(DD:URLOUT)[N]: ... 71888896 bytes written ...
todsn(DD:STDERR)[N]: ...353 records/32938 bytes written ...
todsn(DD:STDOUT)[N]: ...0 bytes written ...
CoZLauncher[I]: CoZAgent process (33620106) ended with RC=0
CoZLauncher[N]: hadoop@ec2-54-152-154-141.compute-1.amazonaws.com target command
'<default shell>' ended with RC=0
CoZLauncher[I]: CoZLauncher ended with RC=0
```



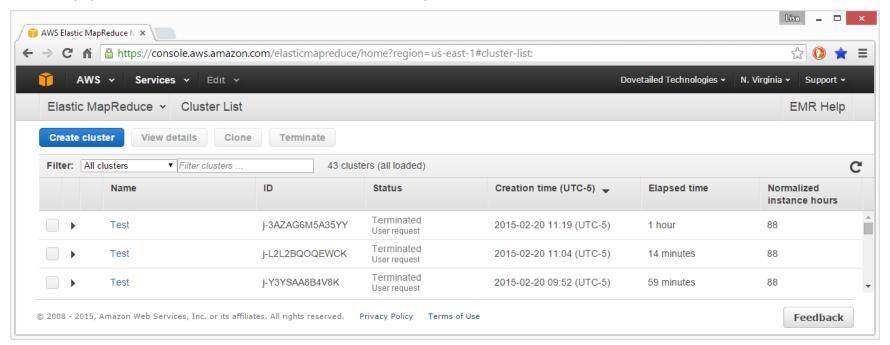
Co:Z Launcher: DD:STDERR

```
2015-02-20 16:25:55,790 INFO ItextPdfConfiguration -
  pdf-output-hdfs-directory: s3://<awsid>:<awskey>@dovetailed-technologies/output
  local-hdfs-root: /user/hadoop
  local-work-directory: /home/hadoop/tmp
  common-data: /dev/fd/63 (csv delimted by '|')
  common-map: /dev/fd/62 (csv delimted by '|')
  field-data: /dev/fd/61 (csv delimted by '|')
  field-map: /dev/fd/60 (csv delimted by '|')
 pdf-template: /dev/fd/59
  max-input-split-size: 2500000
2015-02-20 16:30:58,074 INFO JobSubmitter - number of splits:50
2015-02-20 16:30:58,617 INFO Job - The url to track the job: http://172.31.2.91:9046
2015-02-20 16:30:58,618 INFO Job - Running job: job ....
2015-02-20 16:31:09,819 INFO Job - map 0% reduce 0%
2015-02-20 16:56:32,575 INFO Job - map 100% reduce 0%
2015-02-20 17:16:09,155 INFO Job - Job job ... completed successfully
2015-02-20 17:16:09,292 INFO Job - Counters: 36
 File System Counters ...
 Job Counters
       Launched map tasks=50 ...
```



Terminate the EMR Cluster

- From the Amazon EMR interface, terminate the cluster
- Once terminated, the normalized instance hours provide the approximate number of compute hours.







Automate Cluster Launch and Termination

- A cluster can be created, launched and terminated using the AWS CLI
- Use the Co:Z Launcher properties exit to create and launch a cluster, setting the target-host property to the Master public host name

```
//COZCFG DD *
target-user=hadoop
target-host=
ssh-options=
properties-exit=/home/czuser/set-properties.sh
```

Requires ssh-options to be set to the following in set-properties.sh:

```
-oStrictHostKeyChecking=no -oIdentityFile=/home/czuser/.ssh/mykeypair.pem
```

Add a second step to the JCL that terminates active clusters

```
//STEP02 EXEC PROC=SFTPPROC
//SFTPIN DD *
/home/czuser/terminate.sh
/*
```

- The set-properties.sh and terminate.sh z/OS shell scripts use ssh to connect to a linux server and run AWS CLI commands.
- Download the example code to review the z/OS and linux sample scripts.





View the generated PDFs

From ISPF, view the URLOUT data set

•

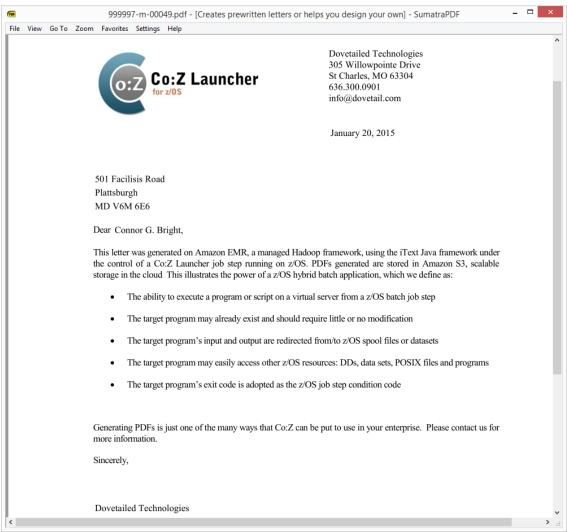
```
s3.amazonaws.com/dovetailed-technologies/output/3661/111957-m-00009.pdf s3.amazonaws.com/dovetailed-technologies/output/4239/111958-m-00009.pdf s3.amazonaws.com/dovetailed-technologies/output/9127/111959-m-00009.pdf s3.amazonaws.com/dovetailed-technologies/output/2479/111960-m-00009.pdf s3.amazonaws.com/dovetailed-technologies/output/7964/111961-m-00009.pdf s3.amazonaws.com/dovetailed-technologies/output/1198/111962-m-00009.pdf s3.amazonaws.com/dovetailed-technologies/output/1198/111963-m-00009.pdf s3.amazonaws.com/dovetailed-technologies/output/2276/111963-m-00009.pdf
```

- Note the randomized part added to the S3 key
- Use the URL to access the PDF from a browser





A generated PDF







The results

- Using a EMR 10-node (+1 master) "m3.xlarge" cluster
 - 4 vCPUs, 15 GB memory, Intel Xeon E5-2670 v2*
- Generated 1 Million PDFs (~ 60 GB) and transferred them to S3 storage.
 - Cluster startup 5 minutes
 - Job execution 58 Minutes (including startup)
 - EMR cost: \$3.85
 - S3 storage/transfer cost: \$12.00

z/OS: TOTAL TCB CPU TIME= .03 TOTAL ELAPSED TIME= 58.5





References

- Contacts: http://dovetail.com
 info@dovetail.com
- For example code and JCL see: http://dovetail.com/products/casestudyitext.html



- Hybrid Batch Information including additional case studies http://dovetail.com/solutions.html
- Additional presentations, articles, webinars http://dovetail.com/webinars.html
 - Introduction to z/OS Hybrid Batch Processing
 - z/OS Hybrid Batch Processing on the z/Enterprise
 - z/OS Hybrid Batch Processing and Big Data
- "Hadoop and System z" by Vic Leith and John Thomas, IBM http://www.redbooks.ibm.com/redpapers/pdfs/redp5142.pdf

